Patterns of Harmful Algal Blooms (HABs) and Associated Toxins in Cayuga Lake: Findings from Three Years of Bloom Monitoring

Speakers and Topics

Introduction to Cyanobacteria Monitoring on Cayuga Lake Dr. Stephen Penningroth, CSI Executive Director

Dealing with HABs: Perspectives from the LakeshoreShelley and Si Meyer, HABs Harrier Volunteers

Cyanobacteria "Signatures" During Non-Bloom ConditionsAdrianna Hirtler, CSI Biomonitoring Coordinator

An Overview of Monitoring HABs on Cayuga Lake Nathaniel Launer, CSI Outreach Coordinator

Anatoxin-a in Select HABs on Cayuga Lake Noah Mark, CSI Technical Director

Patterns of "High" Microcystin HABs Occurrence 2018 - 2020 Dr. Stephen Penningroth, CSI Executive Director

Rules and Reminders

All participants will be muted upon entry. Please remain muted until called upon by the moderator

Please use the chat function to ask questions throughout the webinar. A moderator will collect the questions and then call upon participants to unmute and ask their question, in-turn, during the discussion.

If your internet connection is poor, please consider turning your video off.



An Overview of Monitoring Harmful Algal Blooms (HABs) on Cayuga Lake

By Nathaniel Launer Outreach Coordinator, Community Science Institute





What are Harmful Algal Blooms (HABs)?

Blooms are the rapid growth of cyanobacteria populations, or accumulation of cyanobacteria, concentrated to a local area.

This is different than the modest population growth that occurs as a natural seasonal cycle.

The factors that promote **bloom formation** are still under study. There is general scientific consensus that...

- Cyanobacteria population growth increases at higher water temperatures.
- Nutrients such phosphorus and nitrogen have been shown to promote cyanobacteria growth.
- Still, calm, and stratified waters facilitate the formation of dense surface blooms.
- On the flip side, prevailing winds may lead to blooms through the accumulation of cyanobacteria on specific shorelines

H: Harmful

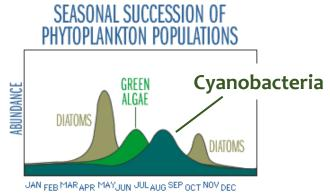
Toxins, economic, aesthetic, and ecological damage/disruption

A: Algal

Freshwater HABs refer to cyanobacteria. Not true algae.

B: Bloom

Proliferations of cells, dense concentrations







The Cayuga Lake HABs Monitoring Program

The Cayuga Lake HABs Monitoring Program was designed and implemented by the Community Science Institute (CSI), the Cayuga Lake Watershed Network (CLWN), and Discover Cayuga Lake (DCL) in 2018.

The purpose of the program is to:

- 1. Provide timely information and hazard warnings to the users of Cayuga Lake
- 2. Develop information about the occurrence of HABs, which may be useful in future responses and long-term mitigation of cyanobacteria blooms on Cayuga Lake.

The program is a partnership of these organizations and a network of dedicated volunteers who monitor sections of shoreline around the lake and report their observations.

- If no bloom is observed during their survey, the volunteer(s) file a No Bloom Report
- If a bloom is observed, volunteers report the bloom, collect a sample, and transport it to the CSI lab in Ithaca for analysis.












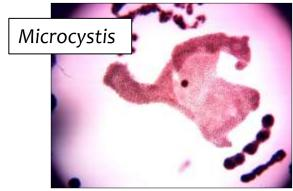
Testing Bloom Samples at CSI's Certified Lab

The ability to test bloom samples at a local certified lab is a **unique** strength of Cayuga Lake's program. Volunteers bring samples directly to the lab which ensures for a fast turnaround of results – within 24 to 72 hours!

At CSI's lab, bloom samples are analyzed to...

1. Determine which cyanobacteria are present in the bloom sample





2. Determine the concentration of microcystin toxin

CSI lab is certified in EPA Method 546 to test for microcystin toxin.

The EPA and New York State Department of Health have set safe limits for microcystin in water:

Finishing drinking water limit: 0.3 μg/ L

Surface water used for recreation: 4.0 μg/ L

Always avoid contact with any suspicious bloom!

Cyanobacteria may produce a variety of other toxic compounds for which labs do not have a certified test method for yet.

3. Determine the concentration of Total Chlorophyll a

Understanding the concentration of Total Chlorophyll a provides us with a better understanding of bloom density.



Reporting HABs on Cayuga Lake

The Cayuga Lake HABs Reporting Page

All bloom reports and results of bloom analysis are reported on CSI's website in **near to real-time** to provide quick hazard warnings and alerts to all who use Cayuga's waters.

The Cayuga Lake HABs Reporting Page

Cayuga Lake HABs Reporting Page

Locations of Cyanobacteria Blooms and Results of Lab Analyses

Our work to monitor and report harmful algai blooms on Cayugu Lake is supported by Tampkins County and by a grant from the Fred L. Emerion Foundation.

Cayuga Lake Cyanobacteria (HABIs) Reporting Map

The Cayuga Lake Cyanobacteria Reporting Map serves as an interactive resource for all cyanobacteria blooms on Cayuga Lake. Click on an icon to view a description of the bloom including photos as well as test results from the CSI (ab.

We recommend viewing the map in full screen mode in order to see all the information provided. Click on the broken box in the upper right hand corner of the map. This will open the full screen map in a new tab.

Important Note: HABs are usually transient, other lasting no more than a couple of days. This map is netrospective, meaning that is reports blooms since the beginning of the 2000 HABs season on June 25. If you are concerned about a particular part of the lake, chesh the date of the bloom on the map and in the table. Blooms reported more than a couple of days ago could well have dissipated. Regardless of where you choose to swin or boat on our beautiful lake, learn to recognize the appearance of HABs on CS/s HABs Monitoring attenuation page, and avoid all asspicious blooms. Call local state parks for correct information regarding beach closures.

Golde to Map Jones

Caloned icone indicate the microsystim tools status of the pyrodischarta bloom. The status of the bloom can be from the Sticking on the Moom icon, or on the side meru, when viewing the map full stream.

Cyanotactaria Bison (HAB) Microcystin Toxin Status

Black – Cyanobecteria are present in bloom IHAE; semple, Microscopic examination indicates the greatence of cyanobecteria and therefore the potential for the bloom to be harmful.

Blue - Cyrentectaria are greened in bloom (HAB) sengle. Microscopic exemination indicates the greeneds of cypoclastic list of therefore the gasterilis for the bloom to be harmful. Analysis of microscythic tools and stold chargedfull is few not been performed because the cyrentectaria inventibation the bloom sengle was not surrive to be combined bloom and force or the Boson is

Interactive reporting map

Cavega Lake HARs Information and Master Results Table



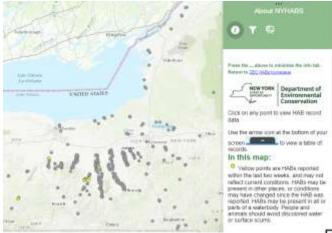
Complete table of bloom results to date

-76.7041			Bloom Location Information					
=	Series and	Vine bengan	Sele temper fectives IF CRISIN	Montaining Statement	Lauton Devription	Store (view)	Latina	Longhore
-	15946	110,000		Rethes	CONTROL OF AN ADMINISTRATION OF THE CONTROL OF THE		46710	70,700
-340.01	19914	160	NORTH CODE	Arthur	girk received a 110 fem for Surger	Brisk Liberton	A) situ	TWE.
-	1994	- 10	PRODUCTIONS.	MARKET.	Of the price of the set of the second	Chip College	ACTIO	X.46
	ment	10.00	TOTAL SERVICE	RETWEET .	District Control of	LAND LABORED	94790	-11.761
-	- News	- 14	THURSDAY STONE	Williams .	the first term of the face No. of Co.		250	70,1600
all sales	10000	4.6	TROTTAL TENE	Nemado	The party of the Party of the	Large Linescon	TH:MI	3500

CLWN Weekly Updates to the Public



Report to NYHABs State-wide Reporting System



View on CSI's website at www.communityscience.org



The 2020 Monitoring Season

Over **90 HABs Harrier** volunteers participated in the program this year!

With 83 monitoring zones, over 53% of lake shoreline was monitored weekly, including State Parks, municipal lakefront parks, natural areas, and other public shoreline.

HAB Information and Reporting Guide brochures installed at six lakefront parks. More to be installed ahead of the 2021 season.

Over 40,000 views of our Cayuga Lake HABs Reporting Page.

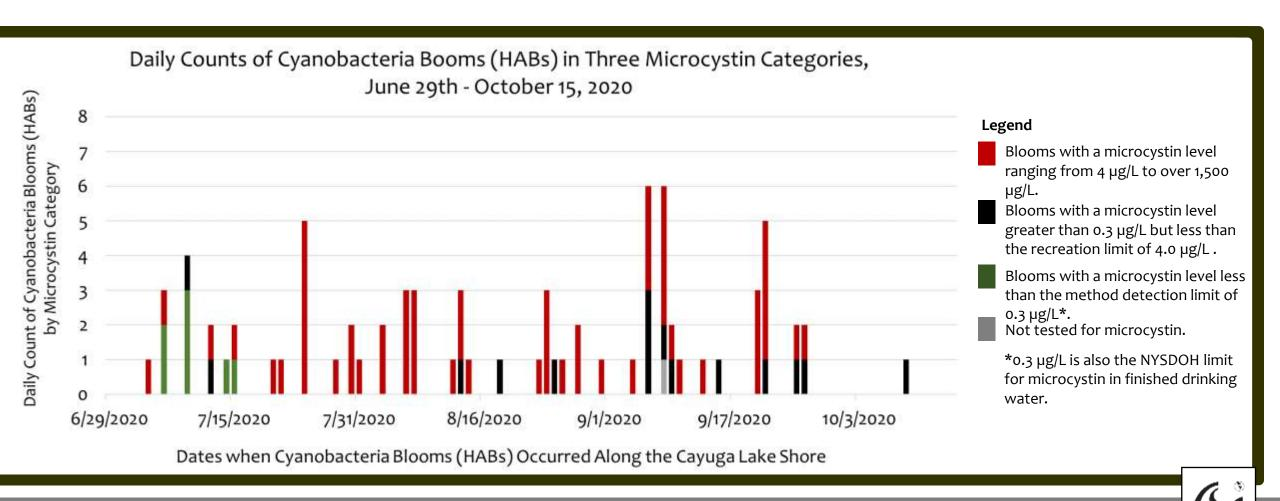






When did HABs Occur in 2020?

Blooms occurred continuously throughout the summer of 2020 and there was a great number of blooms with "high" levels of microcystin toxin, ranging from just above 4.0 μ g/L to over 1,500 μ g/L.



Where did HABs Occur in 2020?

Blooms occurred most frequently in the northern end of Cayuga Lake, and blooms in the northern end had the highest levels of microcystin toxin. However, blooms also occurred at many other shoreline locations such as Taughannock Falls State Park, Stewart Park, and near Myers Point.

While high microcystin blooms occurred most frequently at the northern end, they occurred at many other shoreline locations around the lake as well.

